Hein Warner C14a Pm 9308133 Parts Book

Full download: http://manualplace.com/download/hein-warner-c14a-pm-9308133-parts-book/

SERIAL NO.

Parts Manual for Series C14A Hydraulic Backhoes


- NOTE: --

The parts pages are intended for use in ordering parts, and therefore do not always depict the correct way to assemble components.



CONSTRUCTION EQUIPMENT DIVISION WAUKESHA, WISCONSIN 53186

This is the cut pages sample. Download all 164 page(s) at: ManualPlace.com



NC?

<section-header><section-header><section-header><section-header><section-header><section-header><section-header><section-header><section-header><section-header><section-header>

() (\cdot)

ABOUT THIS MANUAL

This manual incorporates a new simplified page numbering system. The book is divided into major categories, each of which is separated by an index tab sheet. Pages are numbered consecutively within each section only. For example, the section entitled "Pumps and Motors" contains the following pages:

| Page 1 | Dipstick or Boom Pump |
|--------|-----------------------|
| Page 2 | Swing and Boost Pump |
| Page 3 | Swing Motor |
| Page 4 | Propel Motor |


Should we add a pump to the machine at a future date, it would simply become "page 5".

If we change one of the existing pages, the new page would have the same page number. For example, if we change the vendor on the swing motor, a new page would be prepared. This new page would also be "page 3". In other words, each Master Parts Manual would then contain two page 3's. The effective date and serial number block will be your key to determine which page to use for a particular machine.

Each page will include the name of the major category it is a part of. This is found below the title of the page itself, and will enable you to file newly released pages in their proper location in your Master Parts Manual.

As in the past, customer manuals will be individually assembled, and contain only those pages which apply to his particular machine.

i



INSTRUCTIONS FOR ORDERING REPLACEMENT PARTS

To assure prompt and accurate service, include the following data with each parts order:

- 1. Purchase Order Number
- 2. Model and Serial Number of Machine
- 3. Part Numbers
- 4. Part Descriptions
- 5. Quantity of each part desired
- 6. Method of transportation


Confirm all telephone and telegraph orders in writing. Be sure these orders are marked "Confirmation", to avoid duplication of orders.

INSPECTION OF SHIPMENTS

Carefully inspect all shipments upon arrival. In the event of loss or damage, do not accept the shipment until the transportation company either makes a notation on the freight bill, or gives you an inspection report covering said damage or loss. In the event of concealed damage or loss, notify the carrier at once (within 20 days) requesting that an inspection be made and damage or loss be acknowledged.

USE ONLY GENUINE HEIN-WERNER PARTS FOR MAXIMUM PERFORMANCE

ii



WHERE TO ORDER PARTS

Contact the Hein-Werner dealer in your area when placing parts orders. Hein-Werner Dealers are conveniently located throughout the United States and Canada. These Dealers maintain a stock of genuine Hein-Werner replacement parts so that orders are filled as quickly as possible. To aid the dealer in processing your order promptly and correctly, you should supply the following information:

- 1. Model and Serial Number of your Machine.
- 2. Part Numbers of items desired
- 3. Part Descriptions
- 4. Quantity of each part desired
- 5. Method of transportation

INSPECTION OF SHIPMENTS

Carefully inspect all shipments upon arrival. In the event of loss or damage, do not accept the shipment until the transportation company either makes a notation on the freight bill, or gives you an inspection report covering said damage or loss. In the event of concealed damage or loss, notify the carrier at once (within 20 days) requesting that an inspection be made and damage or loss be acknowledged.

USE ONLY GENUINE HEIN-WERNER PARTS FOR MAXIMUM PERFORMANCE

CED 64

Hein Warner C14a Pm 9308133 Parts Book

Full download: http://manualplace.com/download/hein-warner-c14a-pm-9308133-parts-book/

 $(\)$

This is the cut pages sample. Download all 164 page(s) at: ManualPlace.com